June 29, 2020

To,

BSE LimitedMarket Operations Department,

1st Floor, Phiroze Jeejeebhoy Towers,

Dalal Street,

Mumbai – 400001

BSE Scrip Code: 539276

National Stock Exchange of India Limited

'Exchange Plaza', 5th Floor, Plot No. C/1, G Block, Bandra Kurla Complex, Bandra(E), Mumbai 400051

NSE Symbol: KAYA

Subject: Performance update

Dear Sir/ Madam,

Please find enclosed performance update on the financial results of the Company for the quarter and year ended March 31, 2020.

Kindly take the above on record.

For Kaya Limited,

Sd/-Nitika Dalmia Company Secretary & Compliance Officer

Encl: A/a



This investor presentation has been prepared by Kaya Limited ("Kaya") and does not constitute a prospectus or placement memorandum or an offer to acquire any securities. This presentation or any other documentation or information (or any part thereof) delivered or supplied should not be deemed to constitute an offer.

No representation or warranty, express or implied is made as to, and no reliance should be placed on, the fairness, accuracy, completeness or correctness of such information or opinions contained herein. The information contained in this presentation is only current as of its date. Certain statements made in this presentation may not be based on historical information or facts and may be "forward looking statements", including those relating to the general business plans and strategy of Kaya, its future financial condition and growth prospects, future developments in its industry. These forward-looking statements involve a number of risks, uncertainties and other factors that could cause actual results, opportunities and growth potential to differ materially from those suggested by the forward-looking statements. These risks and uncertainties include, but are not limited to risks with respect to its skin care and hair care business.

Kaya may alter, modify or otherwise change in any manner the content of this presentation, without obligation to notify any person of such revision or changes. This presentation cannot be copied and disseminated in any manner.

No person is authorized to give any information or to make any representation not contained in and not consistent with this presentation and, if given or made, such information or representation must not be relied upon as having been authorized by or on behalf of Kaya.



Tables of content

Our Strategic About Us Pillars Q 4 Results Our response to COVID-19



Premium Skin and Hair Care services and products brand

- Incorporated in 2003, Kaya is a pioneer in speciality skin & hair care with a Unique Business Model; a blend of Medical + Retail + Hospitality.
- Pioneers in providing products and services developed by expert dermatologists and combine state-of-the-art medical technologies

Operations

- 93 clinics spread across India in various geographies,
 with presence in 900 retail outlets/touchpoints
- E-commerce presence through own website as well as channel partners.

Dermatologist backed, USFDA Safe Technology

- All services and products designed and formulated by inhouse dermatologists at Kaya's R&D in line with global trends and standards
- Kaya works with 100+ experienced dermatologists. Every clinic has an in house qualified and certified dermatologist who consult & offer personalized solutions
- Cutting edge and state-of-art technology used across, with an unifying loyalty program and ease of transfer for customers
- 75+ Expert products across skin care and hair care
- Services of laser hair reduction, brightening and pigmentation, anti-ageing, acne/acne-scar, hair fall and dandruff, among others.

A new age business - creating the market



Our Presence - India



16 Indian States

26 Cities

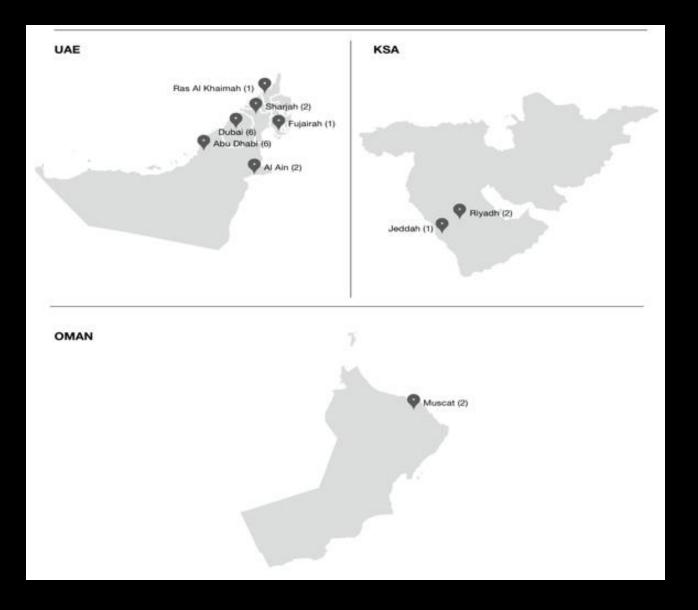
93 Clinics

900+ Product Retail Outlets



Our Presence — Middle East







23 Clinics

3 Countries

9 Cities




Kaya Expert Service Categories in Skin and Hair Care

Youth Contouring

Acne & Scar Treatment Brightening and Pigmentation


Laser Hair Reduction Hair Care Services



Dermal Fillers, Wrinkles Reduction with BOTOX®, Natural Skin Rejuvenation with PRP, Youth Renew Marvel with Thermage, Skin Tightening, Chemical Peels, etc.



Chemical Peels, Acne-Scar Free+ with Dermaroller, Laser Scar Reduction services, Acne Free with Aqua Therapy, etc.



Insta Clarity Laser
Chemical Peels
Carbon Peels
Customised Facials



US-FDA approved advance laser technology

Permanent hair reduction



Hair Health and Scalp solutions
Hair loss and Thinning solutions
Hair Conditioning solutions

Range of solutions across categories like Youth Contouring, Brightening and Pigmentation,

Laser Hair Reduction and Hair Care.



Kaya Expert Products across Skin and Hair Need States

Researched and Developed by Kaya's in-house, expert Dermatologists

Acne

Brightening

Everyday Essentials







Anti-Ageing

Derma Natural

Hair













The Target audiences



- Services: NCSS A, 18-45 Years
- Products: NCSS A/B 18-35 Years
- Working Professional/Housewives
- Living In The Metros and Tier 1 cities
- Digital First
- Gaining Beauty Exposure
- High Beauty Aspirations and seeking customised and expert solutions

Our response to COVID - 19

Business Continuity

- Customer Engagement during lockdown through digital medium
- Enhanced safety measures complying to WHO guideline across clinics
- Introduction of web consultation

Managing Costs and Cash Flow

- Focus on clinics having long term potential and stronger performance
- Leaner and more efficient back office structure to support our products, clinics and digital ambitions
- Negotiate our key operating costs like Rent aggressively & also reduce the labour costs in clinics through optimisation of clinic resources

Omnichannel E-commerce

- Enhanced Focus on E-Commerce
- Hyperlocal deliveries through shop. Kaya and other delivery portals

Accelerating Technology

- Making Kaya available 24*7 through website, web app and web —consultation
- Implementing Microsoft Dynamix 365 on cloud solution for both its front end POS and the back-office systems including warehousing

Transforming Work Place & Talent

- · Agile, resilient, digital organization for the new normal
- Adherence to health and safety protocols
- Udaan training for high performing clinic managers for senior roles
- Encore program to provide instant rewards to teams for exceptional performance

Safety Measures

- 60+ safety measures across clinics to tackle the COVID-19 situation
- Training imparted to all clinic employees, doctors and housekeeping staff on the safety protocols



Safe Campaign Idea: Kaya Safe



Kaya's USP is

expertise – the expert
dermatologists and the expert
long lasting customised
solutions that help the
consumer in being #Beautiful
Everyday.



'Kaya Safe' signifies that the consumer's safety will be in the same expert hands as their beauty.

The modified Kaya motif with the words 'Kaya Safe' form the identity of the campaign - Together, they will assure consumers that be it the clinic's safety measures or the services, the level of expertise will be high all the way through.



Top safety claims

- 60+ safety measures
- 100% Clinic staff certified on safety procedures
- Appointments only through pre-booking
- Temperature checks for everyone
- Self declaration for all customers
- UVC sanitization in all clinics
- SITRA certified PPE Kits for all operating staff
- Disposables for all customers
- Monodose kits for all services
- Digitization of billing and prescriptions
- Social distancing in the waiting lounge







Strategic Pillar 1: Drive Growth across Kaya Expert Products with Focus on Ecommerce Channels











Products

- Kaya's product business comprises
 75+ SKUs, across skin care and hair care.
- Focus on developing a portfolio on the health and hygiene platform
- Ecommerce has been a key channel of growth at 30% CAGR
- In 2020 Accelerate to 50% growth in Ecommerce including Kaya shoppable website
- Products remain key at Clinic with focus to increase contribution to 20%. Expert Dermatologists recommend customised skin and hair care products as part of the regime
- Kaya Products will also be available in Key cosmetic and chemist channels



Strategic Pillar 2: Focus on Top Three Expert and Customised Services

Laser Hair Reduction



Strong Potential to grow post Covid with the benefit of long term results

LHR contributes 31% of the clinic business

60% of Revenue is from new consumers

Drive strong marketing campaigns on differentiated propositions and claims with focus on Full and Small body parts

Brightening & Pigmentation



Strong Potential to grow post Covid by delivering customised solutions

B&P contributes 18% of the clinic business

45% of Revenue is from new consumers

Focus on different need states and concern areas with the benefit of long terms customised solutions

Youth Contouring



Service is much in demand today even across a younger TG and social strata expanding user base

YC contributes 18 % of the clinic business

80% of Revenue is from existing consumers

Develop strong customised programs for the Platinum consumers through strong partnerships and expert solutions



Strategic Pillar 3: Focus on Kaya Smiles Members

Kayasmies Journey of Beauty, Rewarded.

KEY GROWTH ENGINE

- Revenue contribution: 88% from Kaya Smiles
- 40% revenue from New Users
- Platinum members contribute 43% and transact 4.4 times with an ATS of Rs 68,000
- 70% of Products Revenue comes from Clinics

130 K PROGRAM MEMBERS

88%+
CONTRIBUTION
TO COMPANY
SALES








Q 4 Highlights




Q-4 Highlights-Innovations

Kaya launches new Thalgo luxury Beauty facial



Thalgo's premium product range with advanced massage techniques Launches across All India

Kaya Launches two new Schwarzkopf range of professional hair services



ASK OUR EXPERT FOR THE CUSTOMIZED REGIME TO MEET YOUR HAIR'S EXACT NEED

Hair Services, Kaya Fibre Clinic & Smoothe Keratin. Launched in Mumbai/Delhi/Bangalore

Kaya Launches the Sensitive Range



Customised skin care products launched to tackle the 7 signs of Sensitive skin



Q-4 Highlights-Product Campaigns

Activated digital first campaigns across the launch of Body Wash and Sensitive Range Executed thematic campaigns for New Years and Valentine Day











Kaya Middle East Highlights Q4

- Launch of 'Kaya AbSculpt' & 'Kaya ButtSculpt' in Jan. Powered by a revolutionary unique technology, delivering the effect of 20000crunches & squats in a 30min session. One of the first in the market to launch.
- Launch of 'Kaya IV Boost Treatments'. A range of 8 different IV treatments, catering to various needs including Ageing, immunity, whitening, etc. 'Kaya Immunity Boost' treatment, a huge opportunity with COVID.













Q4 Financials



Group Highlights — Q4

Collection

 Group Collection declined by 26% over Q4FY19 due to a large fall in March due to the anxiety among consumers & shutdown for 10 days

Net revenue

Group Net
 Revenue declined
 by 17% over
 Q4FY19.

EBITDA

 Group EBITDA is INR 9.9 crs in Q4FY20 as compared to INR 1.0 crs in Q4FY19.

Other

 Kaya India has decided to shut down 23 clinics and has considered accelerated depreciation of Rs 3.2 crs during this Quarter.

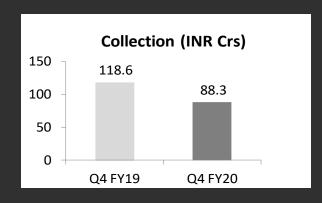
COVID IMPACT

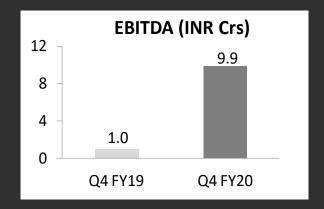
 Due to COVID 19, based on Internal Estimates the Company at group level lost collection of Rs 14.6 crs and Net revenue are lower by Rs 13.5 crs, which is 13.4% of the estimated Quarter Revenue.

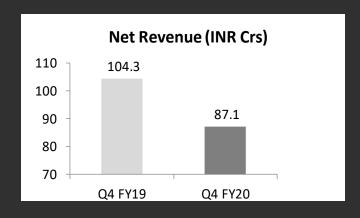


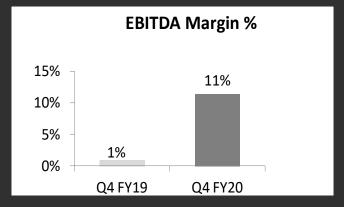
Kaya Group – Q4 FY20 Performance

- Collection for Q4FY20 at INR 88.3 crs, declined by 26% over Q4FY19
- Net Revenue (NR) for Q4FY20 at INR 87.1 crs, declined by 17% over Q4FY19
- EBITDA of INR 9.9 crs (11% of NR), as compared to EBITDA of INR 1.0 crs (1% of NR) in Q4FY19
- PBT before exception at INR (15.1) crs (-17% of NR), as compared to INR (8.5) crs (8% of NR) in Q4FY19





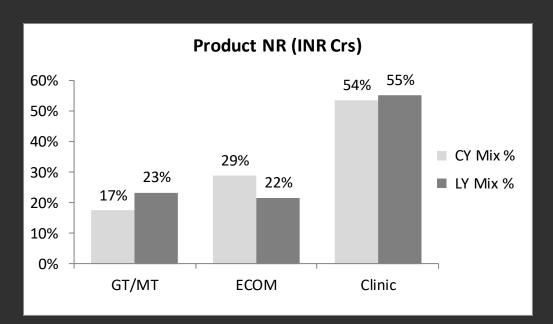


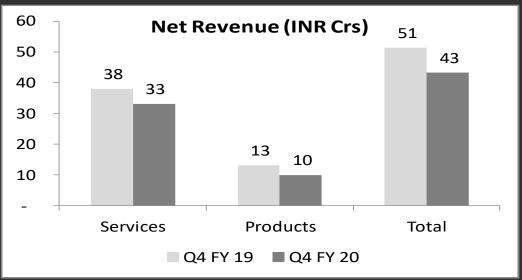


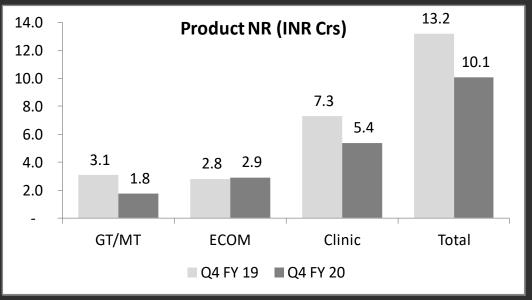


Kaya India Net Revenue

- Kaya India Q4FY20 revenue declined by 14% over Q4FY19
- Service revenue declined by 13% over Q4FY19
- Product revenue declined by 24% over Q4FY19.
- Ecommerce revenue grew by 3% over Q4FY19, due to impact of COVID 19.










Kaya Middle East Highlights

- Collection declined by 26% over Q4FY19.
- Net Revenue for Q4FY20 at INR 43.6 crs, declined by 17% over Q4FY19
- EBITDA at INR 1.8 crs (4% of NR) as compared to INR 0.4 crs (1% of NR) over Q4FY19
- PAT at INR (9.0) crs (-21% of NR) as compared to INR (11.7) crs (-22% of NR) in Q4FY19
- Saudi Q4 impacted considerably, by COVID 19.
 March business was down by 50%, due to lockdown.











Financial Highlights: Kaya Group

Particulars (INR crs)	Q4 FY20	Q4 FY19
Collection	88.3	118.6
Net Revenue**	87.1	104.3
EBITDA*	9.9	1.0
Operating Margin	(11.1)	(7.0)
PBT	(15.1)	(8.5)
PAT before Consol Adj/Minority share	(15.1)	(5.5)
Consolidated Adj/Minority Share	0.1	7.5
PAT after Exception	(15.2)	(13.0)

Impact on profitability based on Internal estimates, due to COVID 19 on Group Financials for Q4FY 20 at PAT level is Rs 9 crs.

17%

26%

Collection -ve 27% at constant currency

Net Revenue -ve 19% at constant currency

EBITDA margin at 11% of NR against 1% of NR LY

*EBITDA margin has improved after considering IND AS 116 adjustment Like to like EBITDA for Q4 CY is Rs (4.0) crs as compare to Rs 0.8 crs in LY

PBT Margin is –ve 17% of NR in CY, as against –ve 8% of NR in LY

** Net Revenue excludes intercompany Transactions



Financial Highlights: India

Particulars (INR crs)	Q4 FY20	Q4 FY19
Collection	46.5	62.3
Net Revenue	44.6	51.7
EBITDA*	8.1	0.6
Operating Margin	(4.7)	(3.8)
PBT	(6.2)	(3.3)
PAT After Exception	(6.2)	(1.3)

Company has during the Quarter charged accelerated depreciation of Rs 3.2 crs towards the closure of 23 clinics.

Impact on Profitability based on Internal Estimate, due to COVID 19 on India Financials at PAT level Rs 4.2 crs

25%

14%

Collection SSG at -23%

Net Revenue SSG at -12%

EBITDA margin at 18% of NR against 1% of NR LY

*EBITDA margin has improved after considering IND AS 116 adjustment Like to like EBITDA for Q4 CY is Rs(3.0) crs as compare to Rs 0.5 crs in LY

Operating Margin at -ve 11% of NR CY as compare to –ve 7% of NR LY.

PBT margin at -ve 14% of NR CY as compare to -ve 6% of NR LY..



Financial Highlights: Middle East

Particulars (INR crs)	Q4 FY20	Q4 FY19
Collection	41.7	56.3
Net Revenue	43.6	52.7
EBITDA*	1.8	0.4
Operating Margin	(6.4)	(3.2)
PBT	(8.9)	(5.2)
PAT before Consol Adj/Minority	(8.9)	(5.2)
Consolidated Adj/Minority Share	0.1	6.5
PAT after Exception	(9.0)	(11.7)

Impact on profitability based on Internal estimates, due to COVID 19 on Middle East Financials for Q4FY 20 at PAT level Rs 4.8 crs.

26%

17%

Collection -ve 31% at constant currency

Net Revenue –ve 25% at constant currency

*EBITDA margin has improved after considering IND AS 116 adjustment Like to like EBITDA for Q4 CY is Rs (0.9) crs as compare to Rs 0.3 crs in LY

Operating margin at –ve 15% of NR, as against -ve 6% of NR in LY

PBT at -ve 21% of NR, as against -ve 10% of NR in LY



Financial Highlights: Q4FY20

Particulars (Rs in Crs)		Kaya India		Kay	Kaya Middle East Kaya Grou			р	
Faiticulais (NS III CIS)	Q4 FY20	Q4 FY19	Gr%	Q4 FY20	Q4 FY19	Gr%	Q4 FY20	Q4 FY19	Gr%
Collection	46.5	62.3	-25%	41.7	56.3	-26%	88.3	118.6	-26%
Net Revenue**	44.6	51.7	-14%	43.6	52.7	-17%	87.1	104.3	-17%
EBITDA	8.1		1226%	1.8	0.4	357%	9.9	1.0	935%
% to NR	18%	1%		4%	1%		11%	1%	
Operating Margin	(4.7)	(3.8)	-24%	(6.4)	(3.2)	-98%	(11.1)	(7.0)	-58%
% to NR	-11%	-7%		-15%	-6%		-13%	-7%	
РВТ	(6.2)	(3.3)	-89%	(8.9)	(5.2)	-72%	(15.1)	(8.5)	-78%
% to NR	-14%	-6%		-21%	-10%		-17%	-8%	
Business PAT	(6.2)	(0.3)	-1879%	(8.9)	(5.2)	-72%	(15.1)	(5.5)	-174%
% to NR	-14%	-1%		-21%	-10%		-17%	-5%	
Minority Share	-	-	-	(0.1)	-	-	(0.1)	-	-
Consolidated Adj / Exception	-	1.0	-	0.2	6.5	-97%	0.2	7.5	-98%
PAT	(6.2)	(1.3)	-390%	(9.0)	(11.7)	24%	(15.2)	(13.0)	-17%
% to NR	-14%	-2%		-21%	-22%		-17%	-12%	

Collection -ve 27% at constant currency

Net Revenue SSG -ve 19% at constant currency

EBITDA margin is 11% of NR. Improvement of Rs.8.9 crs over LY

PBIT margin is –ve 13% of NR

PBT at – ve 17% of NR, as against – ve 8% of NR in LY

** Net Revenue of Kaya Group excludes inter company Transactions



Financial Highlights: FY20

Particulars (Rs in Crs)		Kaya India		Kaya Middle East		East	Kaya Group		
Farticulars (NS III CIS)	FY20	FY19	Gr%	FY20	FY19	Gr%	FY20	FY19	Gr%
Collection	231.3	244.6	-5%	198.9	217.0	-8%	430.1	461.6	-7%
Net Revenue**	204.3	209.8	-3%	193.8	211.9	-9%	393.2	420.9	-7%
EBITDA	35.9	3.5	916%	18.5	16.5	12%	54.4	20.0	172%
% to NR	18%	2%		10%	8%		14%	5%	
Operating Margin	(6.6)	(11.7)	44%	(12.6)	4.0	-418%	(19.1)	(7.7)	-147%
% to NR	-3%	-6%		-6%	2%		-5%	-2%	
РВТ	(13.3)	(8.8)	-52%	(20.5)	(3.5)	-492%	(33.8)	(12.3)	-175%
% to NR	-7%	-4%		-11%	-2%		-9%	-3%	
Business PAT	(34.4)	(3.2)	-965%	(20.5)	(3.5)	-492%	(54.9)	(6.7)	-721%
% to NR	-17%	-2%		-11%	-2%		-14%	-2%	
Minority Share	-	-	-	0.3	0.4	-20%	0.3	0.4	-22%
Consolidated Adj / Exception	-	1.0	-	(0.3)	7.7	-104%	(0.3)	8.7	-103%
PAT	(34.4)	(4.2)	-723%	(20.5)	(11.6)	-77%	(54.9)	(15.8)	-248%
% to NR	-17%	-2%		-11%	-5%		-14%	-4%	

Collection -ve 7% at constant currency

Net Revenue SSG -ve 6% at constant currency

EBITDA margin is 14% of NR. Improvement of Rs.34.4 crs over LY

PBIT margin is –ve 5% of NR

PBT at – ve 9% of NR, as against – ve 3% of NR in LY

** Net Revenue of Kaya Group excludes inter company Transactions



Like to Like Comparisons (Considering there was no pandemic and business was regular) Q4 FY20

Particulars (Rs in					KME		Group			
Crs)	Q4 FY 20	Q4 FY 19	Gr %	Q4 FY 20	Q4 FY 19	Gr %	Q4 FY 20	Q4 FY 19	Gr %	
Collection	54.4	62.3	-13%	48.5	56.3	-14%	102.9	118.6	-13%	
NR	51.3	51.7	-1%	50.4	52.7	-4%	100.6*	104.3*	-4%	
EBITDA	12.3	0.6	1909%	6.9	0.3	1876%	19.1	1.0	1892%	
PBIT	(0.5)	(3.8)	86%	(1.4)	(3.2)	58%	(1.9)	(7.0)	73%	
PBT	(2.0)	(4.3)	52%	(4.1)	(11.7)	65%	(6.2)	(13.0)	52%	

Group Collection likely to have declined by 13%, while Net Revenue declined by 4%

Group Level Adjusted PBT would have been (6.2)crs, at India Business level it would have been Rs. (2) crs, while in Middle East It would have been (4.1) crs.



IND AS 116 — Accounting of Lease Rentals — using Modified Retrospective Approach

- International Accounting Standard Board issued IFRS
 16 which replaces existing IAS 17 for financial projects
 beginning on or after 1 January 2019. Proposed IND
 AS 116 is akin to IFRS 16.
- Requires Lessees to recognise a liability to make lease payments over the lease term and an asset representing the right of use the underlying asset.
- Lease term is estimated based on the primary lease term. For leases expiring this fiscal, further extension by the agreed time period is considered.
- There are 2 approaches
- 1) Retrospective
- 2) Modified Retrospective
- We applied Modified Retrospective Approach.

Impact on Balance Sheet as of 1 April 2019							
INR in crs	India	Consol					
ROU Assets	96	128					
Lease Liability (Net of prepaid)	114	147					
Net difference to be adj in 17 19 Opening Reserves as at 1 April 2019							
Networth as at 1 Apr 2019	163	158					
Balance Networth post IND AS 116 adjustment	146	139					

Impact on Income statement for Q4 FY 20					
INR in crs	India	Consol			
Other Expenses	(9)	(12)			
EBITDA	+9	+12			
Depreciation	+7	+10			
Interest expense	+2	+4			
Other income	+2	+2			
PBIT	+2	+0			



Thank You